


Regional Transit Measure



Regional Measure Timeline

Recent Meetings:

- MTC Transportation Revenue Measure Executive Group July 22
- MTC Transportation Revenue Measure Select Committee July 29
- MTC Transportation Revenue Measure Executive Group Aug. 23
- MTC Transportation Revenue Measure Select Committee Aug. 26

Next Steps:

- SamTrans is working collaboratively with Caltrain and other operators to understand needs and vet all potential options
- September and October meetings of the Select Committee and Executive Group goal is to have an approved expenditure framework, policy provisions, revenue source(s), and geographic scope
- November (post Nov. 5 elections) MTC will conduct polling
- Deadline for submitting to state legislature Mid-Feb. 2025, if a spot bill, then must be amended by early March 2025















August MTC Presentation

Key points:

- Financial challenges:
 - Caltrain, MUNI, BART, AC Transit and other small east bay operators will have fiscal cliffs within the next few years
 - Commute focused operators have lost the most fare revenues which is the largest funding decline
 - New funds needed to implement Bay Area Transit Transformation Action Plan
- Potential ways to improve finances: (1) Ridership and fare growth (2) Growth of nonfare revenue sources; (3) Efficiencies to reduce cost
- San Mateo, Contra Costa, and Santa Clara have upcoming sales tax renewals
- Three options presented; 4 county measure; 9 county measure, and separate measures for transit agencies facing fiscal cliffs















San Mateo County and BART History

Funding (partial list):*

- Measure A, 2% (2007-2023)— \$24M allocated to BART to-date
- Operating and capital contributions over \$500M
- San Mateo County rider surcharge \$153M minimum
 - SamTrans requested historical surcharge data from BART
 - This number is based on \$0.52 cents per ride, the minimum required for the six San Mateo County BART stations since 2004

Timeline:

- 1990 SamTrans agreed to fund Colma station capital costs plus three more, later became four
- 1996 Colma Station begins service
- 2003 South San Francisco, San Bruno, Millbrae, and SFO began service
- 2003 2007 SamTrans covers BART extension operating costs
- 2007 SamTrans, BART, and MTC reach mutually agreeable separation agreement; BART assumes full responsibility for future capital and operating costs associated with stations south of Daly City
- * Actual dollars not adjusted for inflation















Scenario 1 - Core Transit Framework

30 year, ½ cent sales tax (\$540M/year)

Counties required to participate	Counties that can opt in
San Mateo	Santa Clara
San Francisco	Marin
Alameda	Solano
Contra Costa	Sonoma
	Napa

 No stated reason from MTC for including San Mateo County, inference is funding for BART









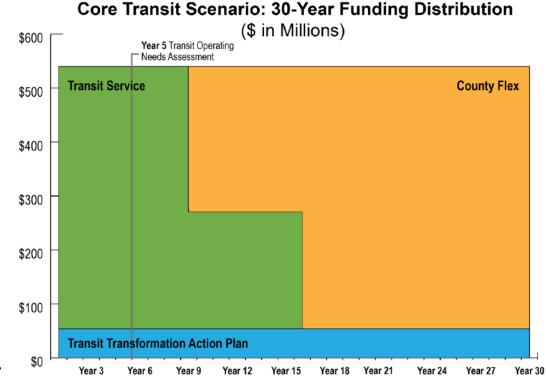






Scenario 1 - Core Transit Framework

- Transit service: Funding to Caltrain, BART, MUNI, AC transit and small east bay operators; transit service with fare loss, does not include SamTrans
 - Unknown whether Santa Clara would be required to put in a proportional share for Caltrain even though Santa Clara is not included in the Revenue Measure
 - Unknown how this new tax would interplay with Measure RR
- Transit Transformation: Funding to MTC for regionally significant capital projects and operations
- County Flex Fund (starting in year 9) will give counties decision-making authority; projects must align with Plan Bay Area 2050, transit and road repair eligible













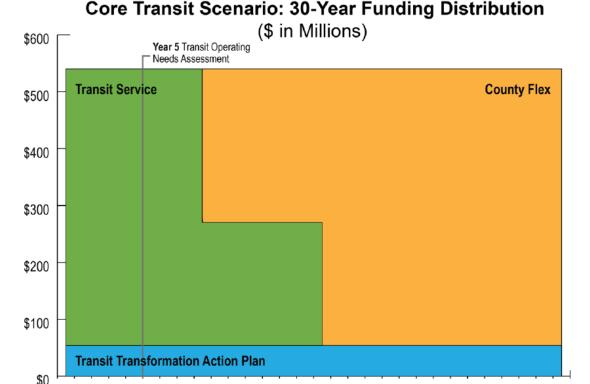






Scenario 1 - Core Transit Framework

- Years 1-8: 90% of taxes collected in San Mateo County would go to fund transit services experiencing revenue loss: BART, Caltrain, MUNI, AC Transit and some small operators; 10% to MTC for Transit Transformation; all revenue goes to one of the identified operators or MTC
- Years 9-15: 40% of annual funding to BART and Caltrain, 50% to a County Flex fund; 10% to MTC for Transit Transformation
- Years 16-30: 0% of fund to BART and Caltrain; 90% directly to counties, funding transit would be eligible for these funds; 10% to MTC for Transit Transformation



















Scenario 2 - Go Big Framework

- 30-year, payroll or parcel tax (sales tax not under consideration)
- All 9 Bay Area counties
- Would generate \$1.5B/year through either a \$0.28 per square foot parcel tax or a 0.54% payroll tax (no county breakdown provided)
- Proposed annual expenditures:
 - 20% for Transit Transformation; \$150M regional and \$150M to counties
 - 50% to Transit Service with aim of accommodating 2023 service levels
 - 30% to County Flex















Alternative Framework: Separate Measures

- Agencies facing fiscal cliffs have their own measures; MTC in supporting role
- May require legislative authorization depending on funding source
- BART could seek authorization in its 3-county BART District or in all counties that provide service, including San Mateo County
- Would not provide funding to Transit Transformation
- Could lead to competing measures on the same ballot: BART,
 Caltrain, Muni, AC Transit are facing fiscal cliffs in the next 1-2 years; Measure A and other existing measures need to be renewed

















Thank You

Please email epsteinj@samtrans.com with any questions.

